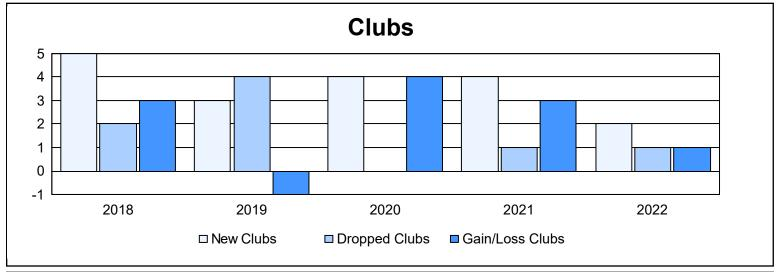
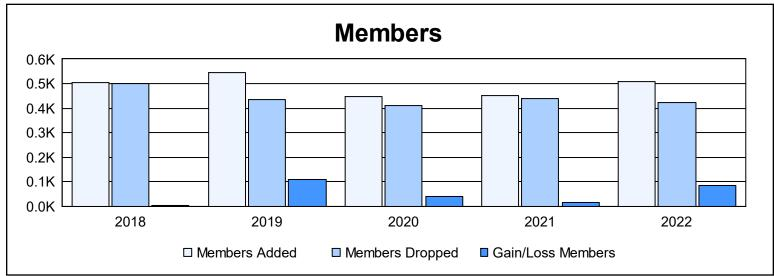
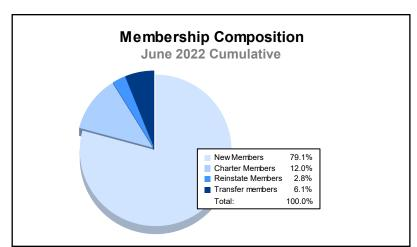
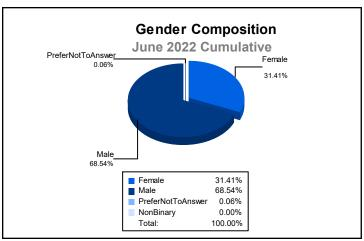
District 108 YA As of June 2022 Cumulative

Year	New Clubs	Dropped Clubs	Gain/ Loss Clubs	New Members	Charter Members	Reinstate Members	Transfer Members	Total Member Added	Total Members Dropped	Gain/ Loss Members
2017-2018	5	2	3	297	150	37	21	505	500	5
2018-2019	3	4	-1	392	84	46	22	544	435	109
2019-2020	4	0	4	318	99	13	18	448	409	39
2020-2021	4	1	3	318	99	17	18	452	437	15
2021-2022	2	1	1	401	61	14	31	507	422	85
Average	4	2	2	345	99	25	22	491	441	51









MBR0065 Page 2 of 2 4/10/2023 8:12:14AM